Topstek Current Transducers TPW25A.. TPW250A

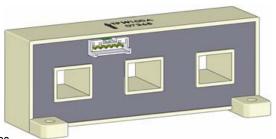
TPW 25A~250A

Features Data Sheet 4 U.com

- ◆ Highly reliable Hall Effect device
- ◆ Compact and light weight. Two sensors in one package
- ◆ Fast response time
- ◆ Excellent linearity of the output voltage over a wide input range
- ◆ Excellent frequency response (> 50 kHz)
- ♦ Low power consumption (24 mA nominal)
- ◆ Capable of measuring both DC and AC, both pulsed and mixed
- ♦ High isolation voltage between the measuring circuit and the current-carrying conductor (AC2.5KV)
- ◆ Extended operating temperature range
- Flame-Retardant plastic case and silicone encapsulate, using UL classified materials, ensures protection against environmental contaminants and vibration over a wide temperature and humidity range

Applications

- ♦ UPS systems
- ♦ Industrial robots
- ♦ NC tooling machines
- ◆ Elevator controllers
- ◆ Process control devices
- ♦ AC and DC servo systems
- ◆ Motor speed controller
- ◆ Electrical vehicle controllers
- ◆ Inverter-controlled welding machines
- ◆ General and special purpose inverters
- ◆ Power supply for laser processing machines
- ◆ Controller for traction equipment e.g. electric trains
- ◆ Other automatic control systems



Specifications

Parameter	Symbol	Unit	TPW 25A	TPW 37.5A	TPW 50A	TPW 75A	TPW 100A	TPW 125A	TPW 150A	TPW 175A	TPW 200A	TPW 250A
Nominal Input Current	I _{fn}	A DC	25	37.5	50	75	100	125	150	175	200	250
Saturation Current	I _{fs}	A DC	±75	±112.5	±150	±225	±300	±375	±450	±525	±600	±600
Linear Range	I _{fs}	A DC	±75	±112.5	±150	±225	±300	±375	±450	±525	±600	±600
Nominal Output Voltage	V_{hn}	V	4 V±1% @ If=I _{fn} (R_L =10k Ω)									
Offset Voltage	Vos	mV	Within ±40 mV @ I _f =0, T _a =25°C									
Output Resistance	R _{OUT}	Ω	<100Ω(50Ωnominal)									
Hysteresis Error	V_{oh}	mV	Within ±35 mV @ I _f =I _{fn} →0									
Supply Voltage	V _{CC} /V _{EE}	V	±15V ±5%									
Linearity	ρ	%	Within ±1% of I _{fn}									
Consumption Current	Icc	mA	±24 mA nominal, ±30 mA max									
Response Time (90%V _{hn})	T _r	μsec	10 μsec max. @ $d I_f / dt = I_{fn} / \mu$ sec									
Response Performance	-	%	10% Overshoot max.									
Frequency bandwidth (-3dB)	f _{BW}	Hz	DC to 50kHz									
Thermal Drift of Output	-	%/°C	Within ±0.1 %/°C @ I _{fn}									
Thermal Drift of Zero Current Offset	-	mV/°C	< ±3 mV/°C									
Dielectric Strength	-	٧	AC2.5KV X 60 sec									
Isolation Resistance @ 1000 VDC	R _{IS}	ΜΩ	>1000 MΩ									
Operating Temperature	Ta	°C	-15°C to 80°C									
Storage Temperature	Ts	°C	-20°C to 85°C									
Mass	W	g	85 g									



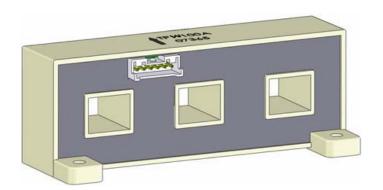
TPW

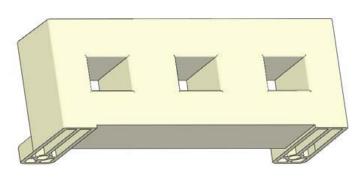
Topstek Current Transducers TPW25A .. **TPW250A**

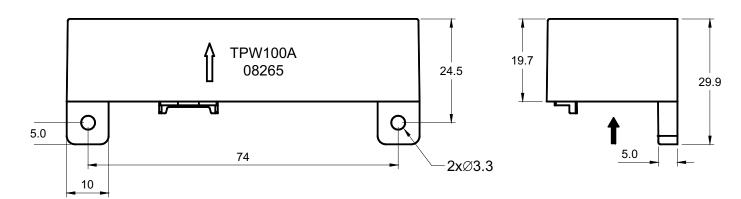
Appearance, dimensions and pin identification

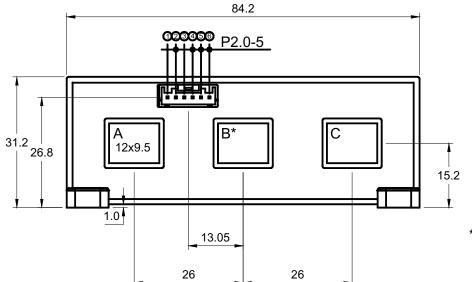
All dimensions in mm ± 0.2 , holes -0, ± 0.2 except otherwise noted.

www.DataSheet4U.com









Positive current flow direction

Pin /	Pin Assignment				
0	+15V				
2	GND				
3	-15V				
4	Output A				
⑤	NC*				
6	Output C				

*: Chanel B is empty, no output at pin 5



TPW